



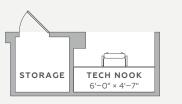
▼ SCOTTSDALE RD ARIZONA STATE ROUTE 101 ▶

LEVEL 2 TWO CAR GARAGE 19-11' × 20-3' PRIMARY BEDROOM 15-2' × 13-2' NITCHEN R PATH 2 BATH 2 STORAGE PANTRY PANTRY PANTRY PANTRY

RESIDENCES A AND A1 ARE MIRRORED PLANS

ALTERNATE

LEVEL 2 TECH NOOK A



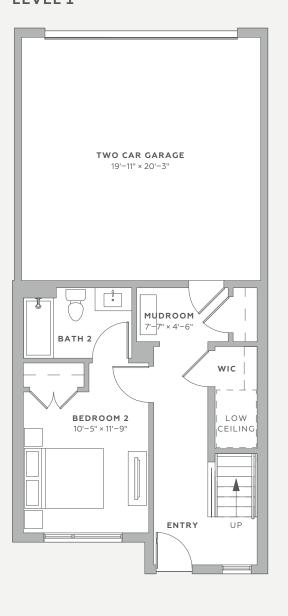
KEY PLANS

8-PLEX 6-PLEX

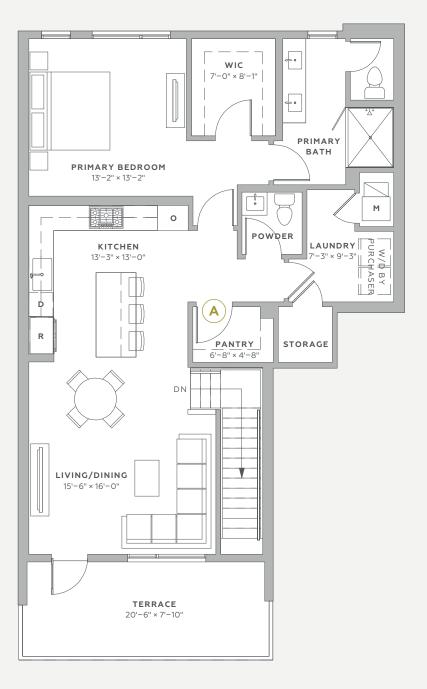
LEVEL 2

LEVEL 1

LEVEL 1



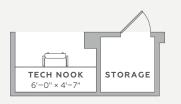
LEVEL 2



RESIDENCES A AND A1 ARE MIRRORED PLANS

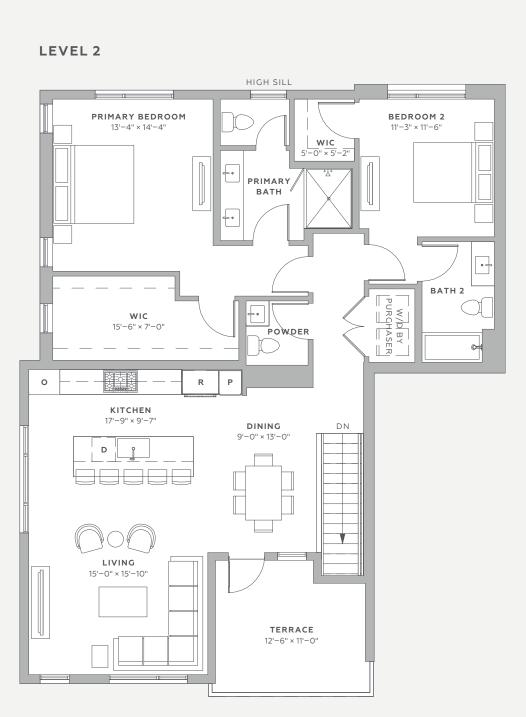
ALTERNATE







TWO CAR GARAGE 20'-0" × 22'-2" ENTRY UP



RESIDENCES B AND B1 ARE MIRRORED PLANS



BEORGON 2 WIC OF 17-107 ENTRY DINING NIC 97-107 ENTRY DINING NIC 97-107 DINING NIC 97-107 DINING NIC 97-107 DINING NIC 97-107 DINING TERRACE TERRACE TERRACE TERRACE

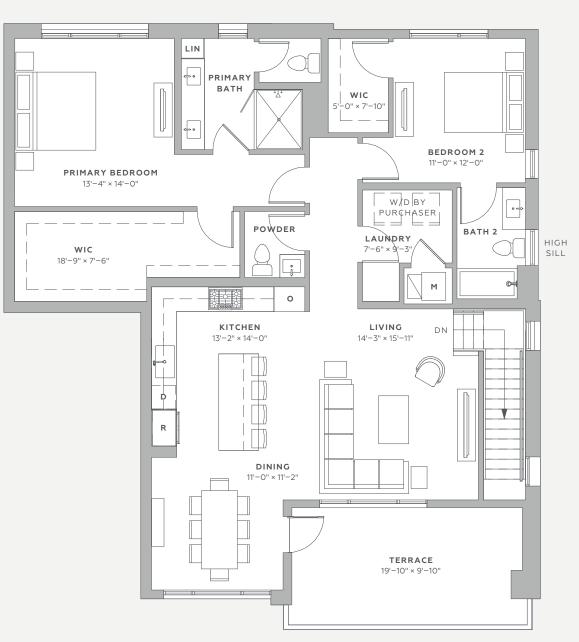
RESIDENCES B AND B1 ARE MIRRORED PLANS



LEVEL 1

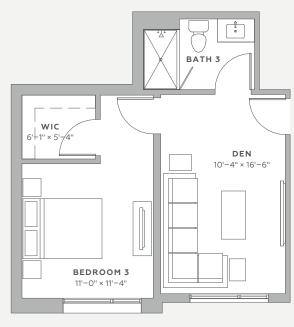


LEVEL 2

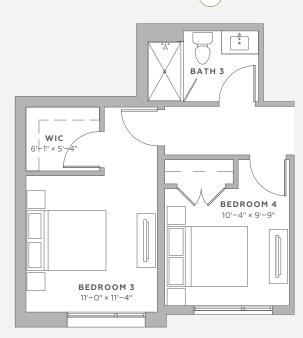


ALTERNATES

LEVEL 1 GUEST SUITE (A)



LEVEL 1 4 BEDROOM B



KEY PLANS

6-PLEX

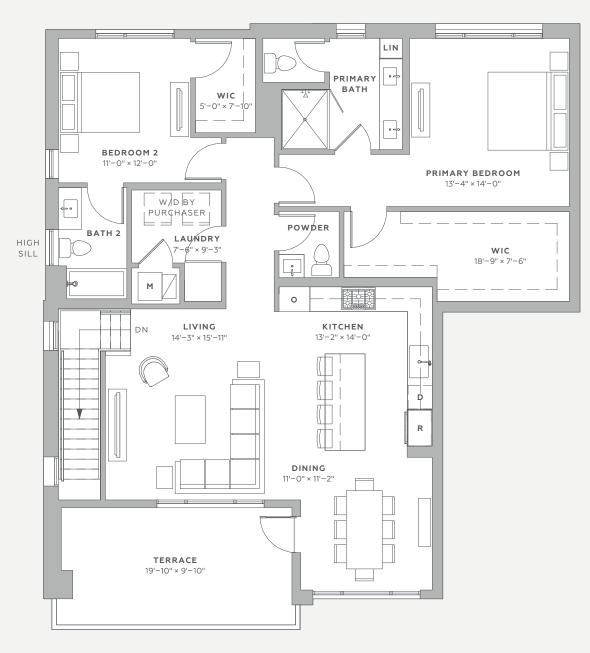
LEVEL 2

LEVEL 1

LEVEL 1



LEVEL 2



ALTERNATES

LEVEL 1 GUEST SUITE (A)



LEVEL 1 4 BEDROOM B



KEY PLANS

6-PLEX

LEVEL 2

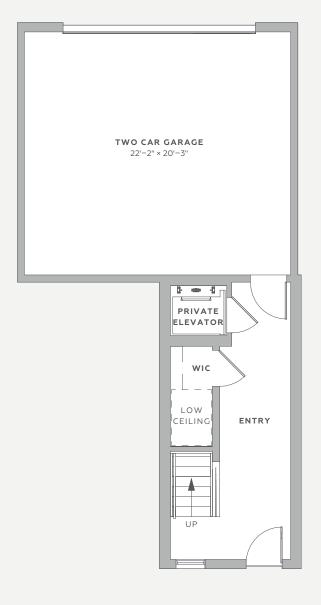


LEVEL 1

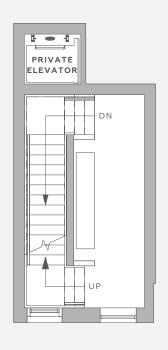
RESIDENCED

3 Bedroom 3.5 Bath 2,585 sq ft Interior 126 sq ft Terrace 380 sq ft Roof Deck

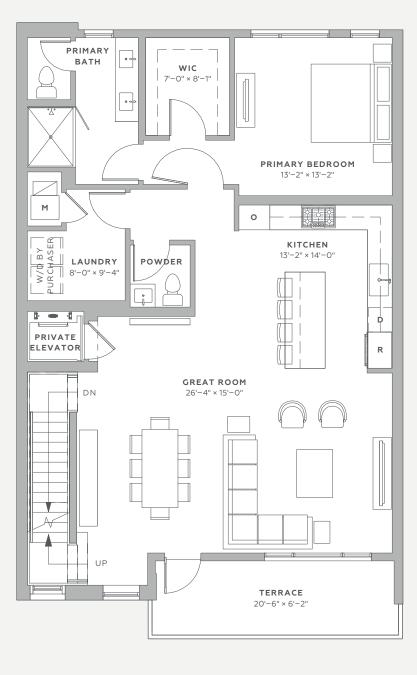
LEVEL 1



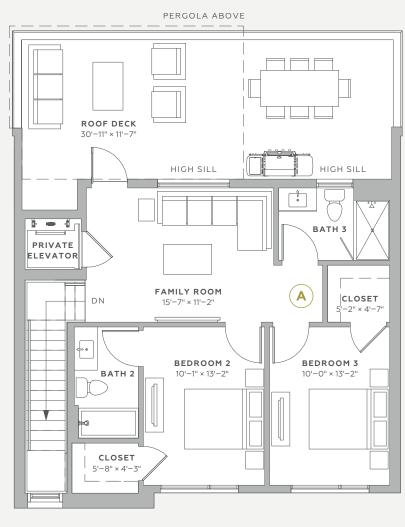
LEVEL 2



LEVEL 3



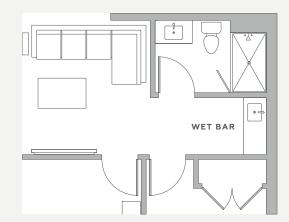
LEVEL 4



RESIDENCES D AND D1 ARE MIRRORED PLANS

ALTERNATE

LEVEL 4 WET BAR A






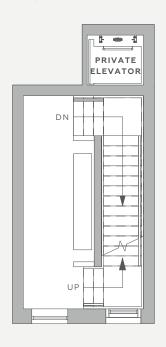
RESIDENCE D1

3 Bedroom 3.5 Bath 2,585 sq ft Interior 126 sq ft Terrace 380 sq ft Roof Deck

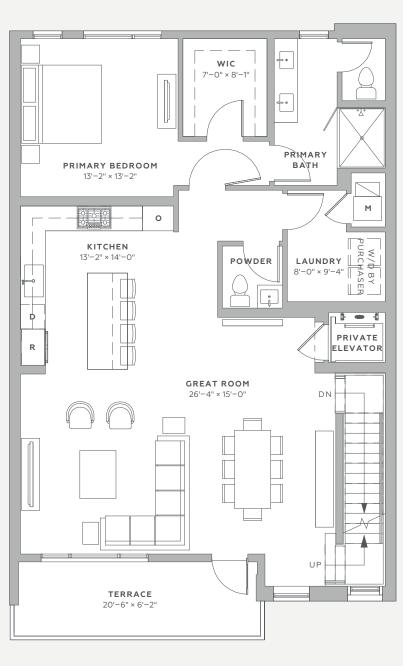
LEVEL 1



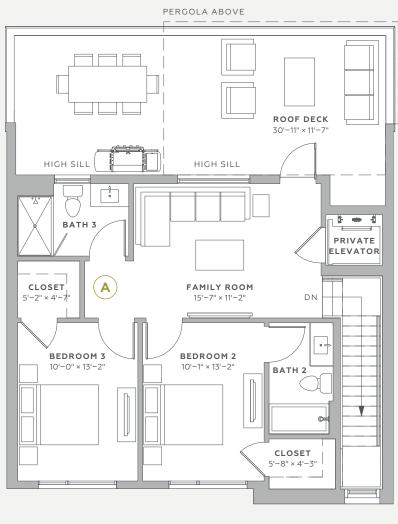
LEVEL 2



LEVEL 3



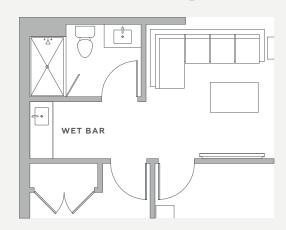
LEVEL 4

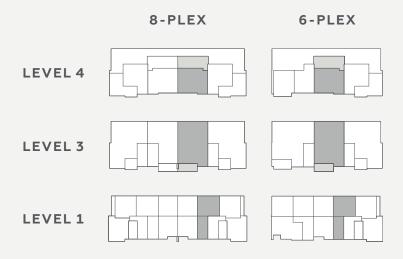


RESIDENCES D AND D1 ARE MIRRORED PLANS

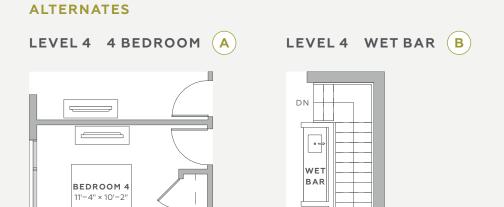
ALTERNATE

LEVEL 4 WET BAR A

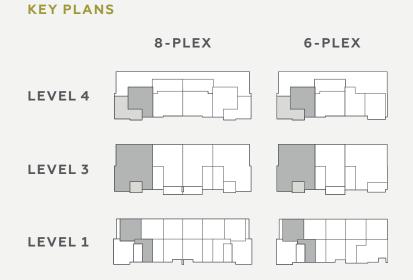




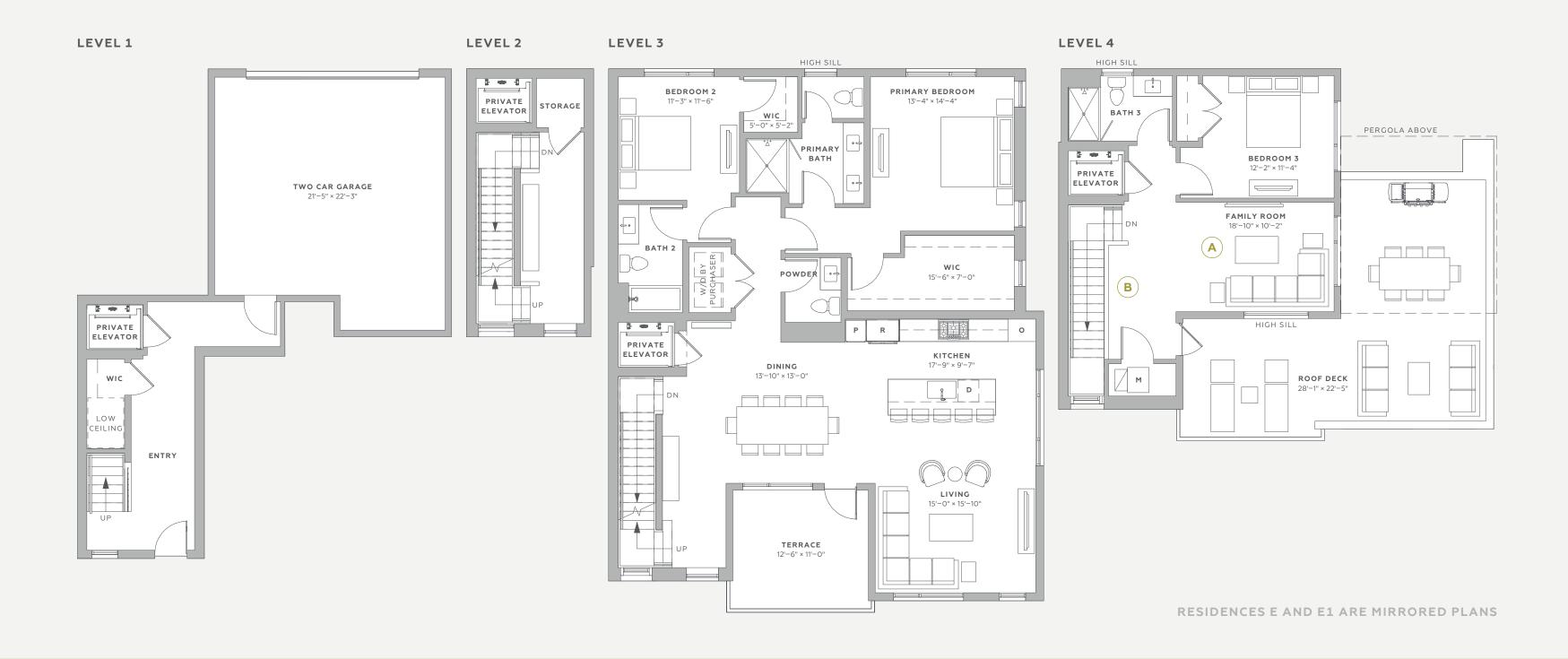




HIGH SILL



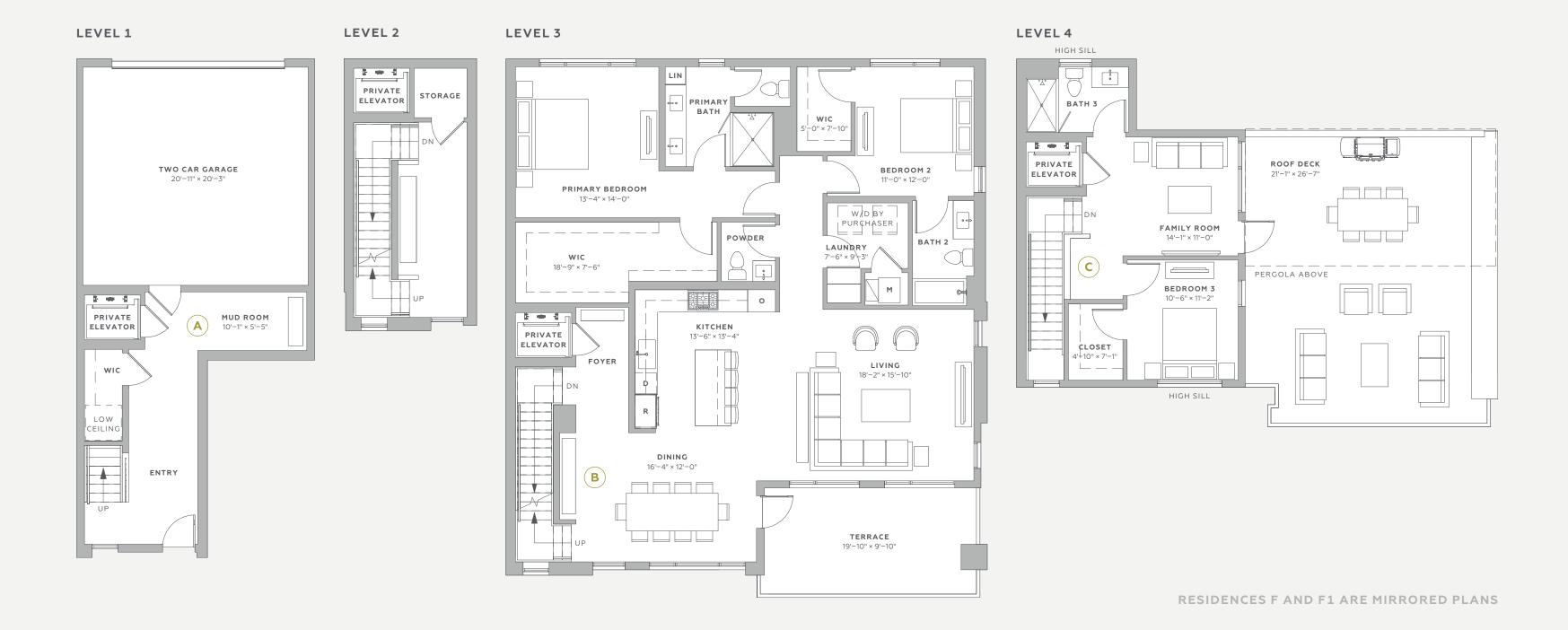
3 or 4 Bedroom 3.5 Bath 2,858 sq ft Interior 138 sq ft Terrace 473 sq ft Roof Deck



ALTERNATES









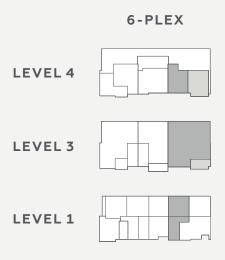




LEVEL 3 WET BAR B

WET BAR





3 Bedroom 3.5 Bath 2,957 sq ft Interior 195 sq ft Terrace 570 sq ft Roof Deck

LEVEL 2 LEVEL 1 LEVEL 3 LEVEL 4 1 - 1 PRIVATE ELEVATOR STORAGE PRIMARY BATH BEDROOM 2 TWO CAR GARAGE PRIMARY BEDROOM W/D BY FAMILY ROOM POWDER BATH 2 LAUNDRY **(c)** PERGOLA ABOVE BEDROOM 3 PRIVATE MUD ROOM 10'-1" × 5'-5" PRIVATE ELEVATOR CLOSET 4'-10" × 7'-1 LIVING WIC FOYER DN HIGH SILL ROOF DECK 21'-1" × 26'-7" **DINING** 16'-4" × 12'-0" B TERRACE RESIDENCES F AND F1 ARE MIRRORED PLANS









SALES CENTER

201 East Henkel Way Scottsdale, AZ 85255 602 560 6145

www.ataviacondos.com